

DOWELL 3D PRINTER DL SERIES



High flow extruder



20X flow volume

Volume/Second: 360mm/s

Weight/Hour: 1600g/h



ABOUT US

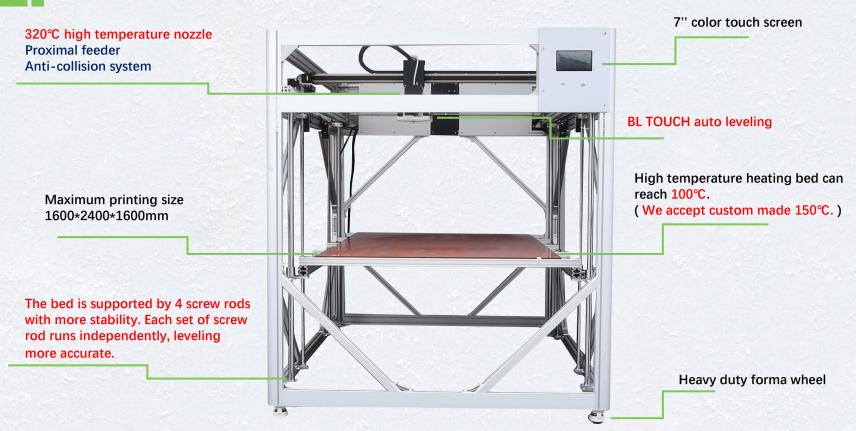




R&D TEAM WORKSHOP

To build a world-class real large 3D printer

DL SERIES ADVANTAGES




DL SERIES DETAILS

Auto leveling

Real auto leveling, 4 X roller rods operating separately, One-touch operation; With expensive brake motors to avoid offset when removing print

Roller rods

Z axis using four linear bearings and four ball screws for driving which can keep the accuracy of Z axis also with brake motor at the same time. It makes platform more stable, long time operation is guaranteed!



Sliding platform module drive


cnc grade sliding module, better straightness, stronger bearing capacity, faster speed, it can better improve the printing speed and accuracy.

Auto resume

Auto resume from power off

DL SERIES WITH ENCLOSURE & CONSTANT TEMPERATURE SYSTEM





DL SERIES PARAMETER

Nozzle diameter	0.5/1.0/1.5/2.0/2.5mm				
Nozzle temperature	0-320°C				
Bed temperature	0-100°C				
Location accuracy	0.02mm				
Layer height accuracy	0.05-2mm				
Printing weight/hour	1600g/hour				
Operation interface	7" full color touch screen				
File format	STL/OBJ/GCODE/STP				
Filament available	PLA/PETG/TPU/PBT/PVA/Nylon carbon fiber/nylon glass fiber, etc				
Connection	USB disk offline printing				
Input power	110/220V				
Basic functions	Auto leveling, filament sensor, auto resume from power off, auto power off				
Optional functions	150°C heating bed	Printing area	Dual extruder		
	Enclosure	Enclosure with constant temperature system 60°C/ Custom made 150C high-temperature platform			

DL SERIES STANDARD SIZES - we have customized service

Model	Printing size	Model	Printing size	
DL10	1000*1000*1000mm	DL10-16	1000*1000*1600mm	
DL12	1200*1200*1200mm	DL12-16	1200*1200*1600mm	
DL1216-12	1200*1600*1200mm	DL1216-16	1200*1600*1600mm	
DL1220-12	1200*2000*1200mm	DL1220-16	1200*2000*1600mm	
DL1616-12	1600*1600*1200mm	DL1616-16	1600*1600*1600mm	
DL1620-12	1600*2000*1200mm	DL1620-16	1600*2000*1600mm	
DL1624-12	1600*2400*1200mm	DL1624-16	1600*2400*1600mm	



E-mail: rita@dowell3d.cn

Wechat: 86-18839051575

Whatsapp: 86-18839051575

CONTACT US

Please notice:

There's only below three websites belong to Luoyang Dowell electronics technology Co., Ltd officially websites:

www.dowell3d.com.cn www.dowell3dprinter.com

We have not authorized any personal or other companies for selling our all machines. If you found there's any other companies or personnel who sell our machine, please contact us in time in order to avoid being cheated.